

#### **Dr. Nathaniel Overmire**

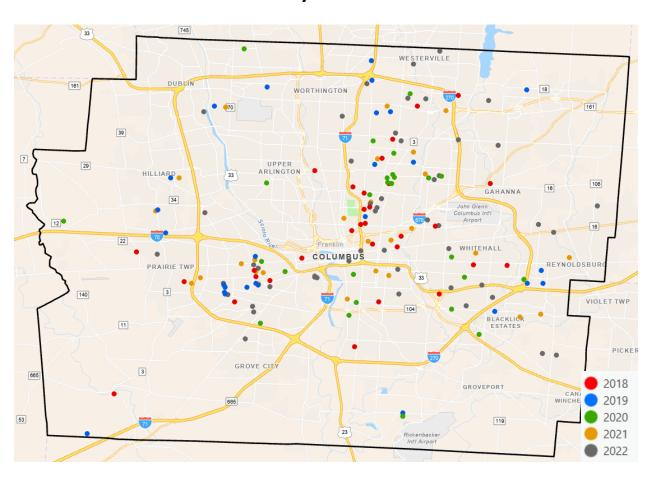
2090 Frank Road Columbus, Ohio 43223 (614) 525-5290 Fax (614) 525-6002

December 8<sup>th</sup>, 2023 Time Period: 2018-2022

### **Number of Firearm Related Deaths by Manner:**

|          | 2018 | 2019 | 2020 | 2021 | 2022 | Total |
|----------|------|------|------|------|------|-------|
| Homicide | 103  | 88   | 165  | 185  | 138  | 679   |
| Suicide  | 83   | 76   | 69   | 75   | 78   | 381   |
| Total    | 51   | 57   | 60   | 48   | 216  | 1060  |

# Firearm Related Homicide Deaths in Franklin County by Years





#### **Dr. Nathaniel Overmire**

2090 Frank Road Columbus, Ohio 43223 (614) 525-5290 Fax (614) 525-6002

### Number of Firearm Related Homicide by Gender:

|        | 2018 | 2019 | 2020 | 2021 | 2022 | Total |
|--------|------|------|------|------|------|-------|
| Male   | 87   | 75   | 146  | 154  | 115  | 577   |
| Female | 16   | 13   | 19   | 31   | 23   | 102   |

### **Number of Firearm Related Homicide by Race:**

|                               | 2018 | 2019 | 2020 | 2021 | 2022 | Total |
|-------------------------------|------|------|------|------|------|-------|
| Non-Hispanic White            | 28   | 20   | 30   | 29   | 24   | 131   |
| Non-Hispanic African American | 72   | 60   | 128  | 145  | 101  | 506   |
| Hispanic                      | 2    | 4    | 5    | 5    | 10   | 26    |
| Other                         | 1    | 4    | 2    | 6    | 3    | 16    |

### Number of Firearm Related Homicide by Race and Gender:

|                                      | 2018 | 2019 | 2020 | 2021 | 2022 |
|--------------------------------------|------|------|------|------|------|
| Non-Hispanic White Male              | 22   | 15   | 24   | 22   | 18   |
| Non-Hispanic White Female            | 6    | 5    | 6    | 7    | 6    |
| Non-Hispanic African American Male   | 62   | 53   | 116  | 121  | 85   |
| Non-Hispanic African American Female | 10   | 7    | 12   | 24   | 16   |

### **Number of Firearm Related Homicide by Age Range:**

|       | 2018 | 2019 | 2020 | 2021 | 2022 | Total |
|-------|------|------|------|------|------|-------|
| <19   | 9    | 10   | 38   | 33   | 28   | 118   |
| 20-39 | 60   | 58   | 99   | 100  | 84   | 401   |
| 40-59 | 31   | 15   | 21   | 42   | 24   | 133   |
| 60-79 | 3    | 5    | 7    | 9    | 2    | 26    |
| 80+   | 0    | 0    | 0    | 1    | 0    | 1     |

### Age-Adjusted Death Rate of Firearm Related Homicide by Race and Ethnicity:

|                               | 2018 | 2019 | 2020 | 2021 | 2022 |
|-------------------------------|------|------|------|------|------|
| Franklin County               | 7.8  | 6.6  | 12.1 | 13.8 | 10.4 |
| Non-Hispanic White            | 3.0  | 2.2  | 3.2  | 3.3  | 3.0  |
| Non-Hispanic African American | 26.0 | 21.3 | 45.1 | 50.0 | 35.2 |

<sup>\*</sup> Age-adjusted death rate reported in death Per 100,000 Population Count Adjusted to US 2000 Standard Population Weight

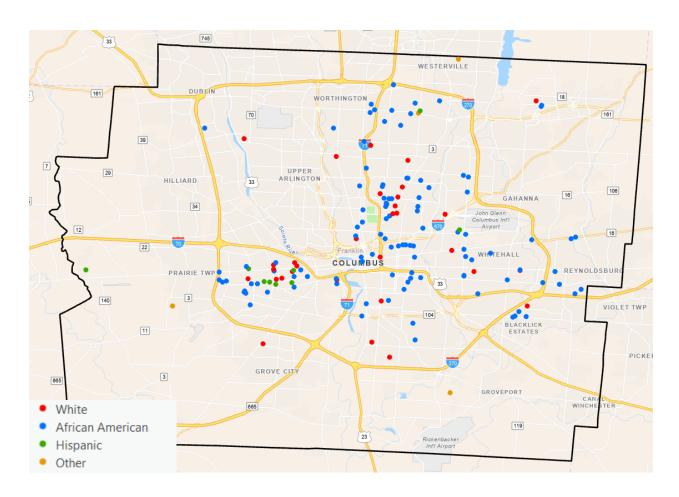
### 2022 Firearm Related Homicide Deaths in Franklin County



### **Dr. Nathaniel Overmire**

2090 Frank Road Columbus, Ohio 43223 (614) 525-5290 Fax (614) 525-6002

### by Race and Ethnicity

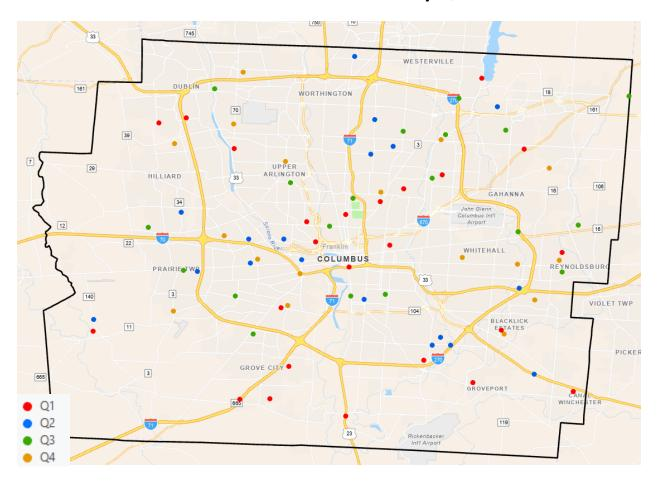




### **Dr. Nathaniel Overmire**

2090 Frank Road Columbus, Ohio 43223 (614) 525-5290 Fax (614) 525-6002

### 2022 Firearm Related Suicide by Quarter



### **Number of Firearm Related Suicide by Gender:**

|        | 2018 | 2019 | 2020 | 2021 | 2022 | Total |
|--------|------|------|------|------|------|-------|
| Male   | 71   | 67   | 66   | 65   | 69   | 338   |
| Female | 12   | 9    | 3    | 10   | 9    | 43    |

### **Number of Firearm Related Suicide by Race:**

|                               | 2018 | 2019 | 2020 | 2021 | 2022 | Total |
|-------------------------------|------|------|------|------|------|-------|
| Non-Hispanic White            | 67   | 58   | 56   | 60   | 58   | 299   |
| Non-Hispanic African American | 13   | 15   | 13   | 15   | 13   | 69    |
| Other                         | 3    | 3    | 0    | 0    | 7    | 13    |



### **Dr. Nathaniel Overmire**

2090 Frank Road Columbus, Ohio 43223 (614) 525-5290 Fax (614) 525-6002

### **Number of Firearm Related Suicide by Race and Gender:**

|                                      | 2018 | 2019 | 2020 | 2021 | 2022 |
|--------------------------------------|------|------|------|------|------|
| Non-Hispanic White Male              | 57   | 50   | 53   | 51   | 52   |
| Non-Hispanic White Female            | 10   | 8    | 3    | 9    | 6    |
| Non-Hispanic African American Male   | 12   | 14   | 13   | 14   | 12   |
| Non-Hispanic African American Female | 1    | 1    | 0    | 1    | 1    |

### Number of Firearm Related Suicide by Age Range:

|       | 2018 | 2019 | 2020 | 2021 | 2022 | Total |
|-------|------|------|------|------|------|-------|
| <19   | 1    | 2    | 6    | 7    | 5    | 21    |
| 20-39 | 41   | 30   | 26   | 29   | 34   | 160   |
| 40-59 | 18   | 25   | 22   | 16   | 23   | 104   |
| 60-79 | 15   | 16   | 9    | 19   | 13   | 72    |
| 80+   | 8    | 3    | 6    | 4    | 3    | 24    |

### Age-Adjusted Death Rate of Firearm Related Suicide by Race and Ethnicity:

|                               | 2018 | 2019 | 2020 | 2021 | 2022 |
|-------------------------------|------|------|------|------|------|
| Franklin County               | 6.2  | 5.7  | 5.3  | 5.5  | 5.9  |
| Non-Hispanic White            | 7.3  | 6.4  | 6.4  | 6.8  | 6.7  |
| Non-Hispanic African American | 4.7  | 5.5  | 4.7  | 4.9  | 4.6  |

<sup>\*</sup> Age-adjusted death rate reported in death Per 100,000 Population Count Adjusted to US 2000 Standard Population Weight



### **Dr. Nathaniel Overmire**

2090 Frank Road Columbus, Ohio 43223 (614) 525-5290 Fax (614) 525-6002

### **Firearm Related Suicide by Race and Ethnicity**

